# **SEM OPTIONS**

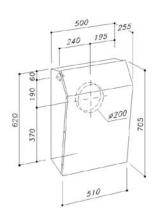


## External Motors—OUTSIDE THE HOUSE



### **SEM7 EXTERNAL**

- Motor: 2300 m3/h extraction
- Aluminium die-cast motor housing
- Absorption: 265W
- Pressure:480 Pa
- Noise level 68 dBA
- Ducting 200mm

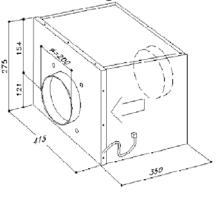


## Internal Motors—INSIDE THE HOUSE



### **SEM8 INTERNAL**

- Motor: 1650 m3/h extraction
- Aluminium die-cast motor housing
- Absorption: 265W
- Pressure:480 Pa
- Noise level 65 dBA
- Ducting 200mm



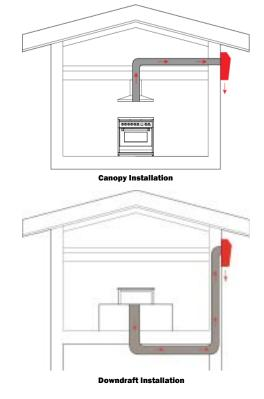
# SEM OPTIONS



# External Motors—OUTSIDE THE HOUSE

#### **Technical Specifications:**

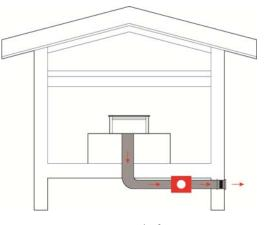
MODEL	SEM 7
MOTOR	German Made
EXTRACTION	2300 m3/h extraction
DUCTING DIAMETER	Ducting 200mm
NOISE	68dBa
PRODUCT DIMENSIONS	W - 510mm x H - 705mm x D - 255mm



# Internal Motors—INSIDE THE HOUSE

#### **Technical Specifications:**

MODEL	SEM 8
MOTOR	German Made
EXTRACTION	1650 m3/h extraction
DUCTING DIAMETER	Ducting 200mm
NOISE	65dBa
PRODUCT DIMENSIONS	W - 350mm x H - 275mm x D 415mm



Downdraft Install